

ADVISING SYLLABUS



The advising syllabus is a tool to navigate academic resources and enhance your advising experience. Use it every quarter as a guide to understanding the advisor-student relationship, your responsibilities, important timelines, policies, and tips to be successful!

SUCCESS THROUGH ADVISING

Through actively engaging with your advisor, you will be able to:



Academic Advising is a shared responsibility between you and your advisor that includes learning outcomes and expectations for the student-advisor relationship.

Create and utilize an **Educational Plan to move** toward completion.

Learn how to access and utilize advising staff, resources, and tools.

Clarify, explore, and prepare for educational and career goals.

Understand and take initiative regarding relevant academic policies and procedures.

Identify and learn how to access relevant resources appropriate for individual needs.

Primary Advisors & Areas of Study

You will have a Primary Advisor assigned to you based on your Area of Study



Culinary, Hospitality & Wine

Science, Technology, **Engineering & Mathematics**







Arts, Design & **Graphics**







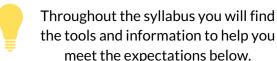






RESPONSIBILITIES

What we can expect from each other



Advisor

During your advising appointment, your advisor will...

- Provide a safe and respectful space to ask questions, discuss interests, and express concerns.
- Be a responsive listener, provide encouragement, and collaborate to generate solutions to challenges.
- Guide decision-making to help you create an educational plan that fulfills your goals and career pathway.
- Recommend appropriate classes and help you navigate MySouth and other tools/resources to assist you in course selection and registration.
- Provide resources relevant to your individual needs.

Outside of your advising appointment, your advisor will...

- Be knowledgeable about programs and graduation requirements, policies, and procedures.
- Be responsive to students in a timely manner.
- Advocate for student success and development.
- Adhere to the guidelines set forth by the Family Educational Rights and Privacy Act (FERPA).

Student

When meeting with your advisor, you are expected to...

- Take initiative to set up meetings with an advisor to complete an Educational Plan and for other questions regarding academic planning and success.
- Plan to meet with your advisor before next quarter registration opens (schedule appointments early!).
- Come to each advising appointment prepared with questions or materials for discussion.
- Actively engage with your advisor by asking questions and sharing your interests and goals.

To move toward academic success, you are responsible for...

- Checking your email account regularly, managing your inbox and responding to actionable items.
- Taking ownership of your academic success by utilizing the tools provided throughout the syllabus.
- Following through on advising recommendations in a timely manner.

ANNUAL ADVISING CYCLE

This schedule is subject to change.



An educational plan is a quarter by quarter plan of classes you will take based on your goals, program of study, transfer plans, and personal schedule. You will want to review and update your educational plan with your advisor, as needed.

For important college dates and deadlines, visit the academic calendar at https://tinyurl.com/QtrlyCalendar.

SEPTEMBER

• FALL QUARTER BEGINS

OCTOBER

CREATE/UPDATE EDUCATIONAL PLAN

NOVEMBER

REGISTRATION FOR WINTER QUARTER OPENS

DECEMBER

- FINAL EXAMS
- END OF FALL QUARTER

JANUARY

• WINTER QUARTER BEGINS

FEBRUARY

- CREATE/UPDATE EDUCATIONAL PLAN
- REGISTRATION FOR SPRING QUARTER OPENS

MARCH

- FINALS EXAMS
- END OF WINTER QUARTER

APRIL

• SPRING QUARTER BEGINS

MAY

- CREATE/UPDATE EDUCATIONAL PLAN
- REGISTRATION FOR SUMMER AND FALL QUARTER OPENS

JUNE

- FINAL EXAMS & END OF SPRING QUARTER
- COMMENCEMENT CEREMONY
- SUMMER QUARTER BEGINS

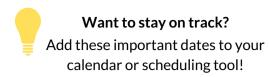
JULY

CREATE/UPDATE EDUCATIONAL PLAN

AUGUST

- FINAL EXAMS
- END OF SUMMER QUARTER

QUARTERLY ADVISING CYCLE



Fall, Winter, Spring

TEN/ELEVEN

r an, winter, spir		
For important college dates and deadlines, visit the academic calendar at https://tinyurl.com/QtrlyCalendar.		
WEEK ONE	QUARTER BEGINSDEADLINE TO ADD CLASSES: 5TH DAY OF THE QUARTER	
WEEK TWO	DEADLINE TO WITHDRAW WITHOUT A "W" APPEARING ON THE TRANSCRIPT	
WEEK THREE	CREATE/UPDATE EDUCATIONAL PLAN	
WEEK FOUR		
WEEK FIVE	PRE-REGISTRATION ADVISING	
WEEK SIX	PRE-REGISTRATION ADVISING	
WEEK SEVEN	 REGISTRATION OPENS FOR UPCOMING QUARTER APPLY FOR GRADUATION (IF REQUIREMENTS ARE MET/IN PROGRESS) 	
WEEK EIGHT	DEADLINE TO WITHDRAW	
WEEK NINE		
WEEK TEN/FLEVEN	• END OF QUARTER	

QUARTERLY ADVISING CYCLE



Taking classes Summer quarter?

It is 3-weeks shorter than other quarters. Prepare for classes to move at a quicker pace.

Summer

For important college dates and deadlines, visit the academic calendar at https://tinyurl.com/QtrlyCalendar.

WEEK ONE	 QUARTER BEGINS DEADLINE TO ADD CLASSES: 4TH DAY OF THE QUARTER REGISTRATION FOR FALL QUARTER OPENED IN MAY
WEEK TWO	DEADLINE TO WITHDRAW WITHOUT A "W" APPEARING ON THE TRANSCRIPT
WEEK THREE	CREATE/UPDATE EDUCATIONAL PLAN
WEEK FOUR	
WEEK FIVE	APPLY FOR GRADUATION (IF REQUIREMENTS ARE MET/IN PROGRESS)
WEEK SIX	DEADLINE TO WITHDRAW
WEEK SEVEN	
WEEK EIGHT	• END OF QUARTER

SOUTH ONLINE TOOLS

Here is a list of online resources that we encourage you to use! Please talk to your advisor for more in depth information.



South offers a variety of resources to support all of our new and current students. The Information Desk can help you find the best resource to fit your needs.

Contact them at

infosouth@seattlecolleges.edu or (206) 934-6684.

MySouth

http://www.southseattle.edu/my-south/

Your portal to access your educational plan, grades, unofficial transcripts, and degree audit. You can register (add/drop) for classes, view your schedule, and view your wait-listed classes.

Class Schedule

https://mysouth.seattlecolleges.edu/classschedule.htm

Find what classes are offered by quarter - including class days, times, and instructors. An annual class schedule is also available and can be discussed with an advisor.

Elearning

http://sites.southseattle.edu/online/welcome

The Support Center (Online Instructional Services) contains helpful resources, contact information, and support forms. (i.e. online classes, email, Canvas, login guide)

Starfish

https://tinyurl.com/StarfishSouth

This tool can help you connect with your primary advisor, current instructors and other resources you may be connected to through your Success Network. In 2019-2020, Starfish will be expanded to support you in other ways, so be on the look out for more information.

Canvas

http://sites.southseattle.edu/online/welcome

The virtual extension of your classroom where your instructor may post information relevant to that class.

@SeattleColleges.edu

http://sites.southseattle.edu/email/

Microsoft educational email account is required to access campus computers, connect to printers, log in to Starfish, WiFi and Office 365 applications.



POLICIES AND PROCEDURES

Learn how to work with us!



For additional Policies and Procedures please see South's Student Handbook located at https://tinyurl.com/SouthStudentHandbook

Academic Student Progress



Applies to all students: Students are expected to pass and complete their coursework and maintain a cumulative grade point average (GPA) of 2.0 or higher. Should your GPA fall below a 2.0, you will receive an Academic Alert notice. Your advisor can help you better understand this policy.

For more information, visit https://tinyurl.com/SouthAcademicStudentProgess

Satisfactory Academic Progress (SAP)



Applies to students receiving Financial Aid: All students receiving Financial Aid are required to maintain Satisfactory Academic Progress (SAP) to continue receiving this funding source. This is separate from Academic Student Progress. It is recommended to meet with the Financial Aid Office to better understand this policy.

For more information, visit https://tinyurl.com/FinancialAidSAPDoc

Academic Calendar



The Seattle Colleges District academic calendar contains important dates and deadlines with regards to each quarter registration, withdraw/drop and tuition refund deadlines, start and end dates of classes, as well as the holiday schedule. Keep in mind that this is a district-wide calendar. Some dates vary by college and program.

Look for South specific dates at http://tinyurl.com/QtrlyCalendar. Web and PDF versions are both available (see right side column).

Student Complaints Procedure



There is both a formal and informal process for students to report a complaint against an employee of the college or another student. For support in pursuing a complaint, contact the Dean of Student Life.

For more information, visit http://tinyurl.com/StudentComplaintsProcedure.

APPOINTMENT TIPS



Plan Ahead for Peak Times

Schedule your appointment **two weeks** before the start of registration. Please note that Advisors are only available on a First-Come, First Serve basis the week before and 1st week of the quarter. Arrive as early as possible to schedule a same-day appointment during these times.

BEFORE

- Review student and Advisor expectation section
- Prepare and write down a list of questions to discuss
- Bring all necessary paperwork and placement documents
- Make an attempt to research your questions with the syllabus content
- Review your MySouth Student Portal
- Call Advising Center if you need to cancel/reschedule

DURING

- Arrive on time
- Check-In at the front desk
- Bring a copy of your Advising syllabus
- Share why you came in to see your advisor and ask the questions you prepared
- Be open and willing to establish a relationship with your advisor
- Be prepared to share your interests and goals
- Be sure to take notes!

AFTER

- Review the notes you took during your appointment
- Follow through on next steps and recommendations provided by your advisor
- Email your advisor with follow up questions
- You are always welcome to make another appointment!



Include your full name, South student ID number, program or degree you are interested in, and how an Advisor can help you. Please allow 48 hours for a response excluding holidays, weekends and peak times for advising.



Leave your full name, South student ID number, program or degree you are interested in, and how an Advisor can help you. Please speak slowly and clearly. Allow 48 hours for a response excluding holidays, weekends and peak times for advising.

ADVISING NOTES

Keep track of your progress!



Want to take great notes? Refer to the Appointment Tips page for guidance!

Date:	Advisor:
Date:	Advisor:
Date:	Advisor:
-	
Date:	Advisor:

SCHEDULING WITH AN ADVISOR



Want to schedule an appointment?

You can book an appointment online through Starfish: https://tinyurl.com/AppointmentNow

Please include the reason for your appointment in the "detailed description" field.

You can also call our front desk at 206-934-5387.

ADVISING APPOINTMENT

A 30 minute appointment is ideal for new students registering, updating an existing educational plan, and for students who want to talk about transfer/program options.



Available:

Tuesdays, Wednesdays, Fridays



Schedule in advance

EDUCATIONAL PLANNING APPOINTMENT

A 45-minute appointment is ideal for students who want to create a new educational plan or complete funding paperwork that requires an educational plan.



Available:

Tuesdays, Wednesdays, Fridays



Schedule in advance

SAME - DAY APPOINTMENT

These appointments are designed for returning students with quick questions and schedule changes.



Available: Mondays & Thursdays



First-Come, First-Serve



Quick question or need an entry code? AdvisorSouth@seattlecolleges.edu

Include your full name, South student ID number, program or degree you are interested in, and how an Advisor can help you. Please allow 48 hours for a response excluding holidays, weekends and peak times for advising.


GET IN TOUCH

Advising Center Location and Contact Information



My Advisor is...

Your advisor may not be located in the Advising Center.



South Seattle College does not discriminate against individuals on the basis of race, color, creed, national origin, gender, sex, disability, age, religion, honorably discharged veteran or military status, or sexual orientation. If you need accommodations for a disability, if you have emergency information to share, or if you will need assistance in the event of an evacuation, please discuss this with us in private or contact the Disability Support office (RSB 12) at 206-934-5137 or disability.south@seattlecolleges.edu.